Job: Approval: Type:



MR16 / LED Ring Mount MODEL DL3

12V 50W Max., MR16 Halogen 12V 8W Max., COB LED w/ Driver

Specifications

Available in machined 6061-T6 aluminum or C36000 brass. All hardware 18-8 stainless steel.

Machined body with cast brass loop allows fixture to be hung from a chain, cable, or hook. (Hanging hardware not included). A molded high temperature silicone wire pass-thru prevents water from entering thru rear of body or around socket leads.

Cap

Machined cap threads onto body to allow tool-less removal of cap, and is sealed to the body with a high temperature silicone O-ring. Accepts up to two internal accessories, held in place by a stainless steel clip.

Finish

TGIC thermo set polyester powder coat paint available in 14 standard colors. On aluminum model, finish is applied over a corrosion resistant, hexavalent chromium free. RoHS compliant coating. Aluminum model available in one additional metal finish: Clear Anodized. Brass model available in three additional metal finishes: Natural, Polished, and Aged.

Socket

GY-6.35 porcelain socket with 600V, 250°C, PTFE coated 18 ga leads (for MR16 Halogen and MR16 LED options).

Tempered, clear lens, secured to cap with a high temperature, UV curing, silicone adhesive.

Light Engine⁶

Integral Driver COB LED: COB LED light engine uses industry standard replaceable components for ease of field maintenance and future upgrades and includes features like: field changeable optics (15°, 24°, 36°, 55°, 65°), choice of color temperature (2700K, 3000K, 3500K, 4000K), CRI (80, 90), and an L70 > 40,000 hrs. Includes a field replaceable low voltage driver in three current choices for 400lm, 700lm, or 1000lm nominal light output. Driver features include: 12VAC input (+/- 10%), ELV and MLV phase dimming (contact V3 for dimmer compatibility), high power factor (> 0.9), and internal protection (short

circuit, overload, thermal, auto-reset).

MR16 Halogen: 12V bi-pin up to 50W (allowable wattage depends on model. See Certification heading). Lamp supplied by others.

Retrofit MR16 LED: 12V 7.5W (600lm) bi-pin retrofit Soraa™ MR16 LED lamp with specially engineered heat sink mount to ensure proper heat transfer to body. Note: Retrofit LED will overheat without supplied heat sink

Certification

CSA tested & certified to US and Canadian safety standards for wet location use per UL1598.

Integral Driver COB LED:

Integral Driver COB LED available in all configurations.

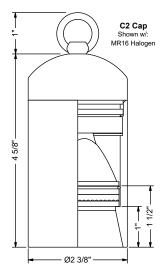
MR16 Halogen:

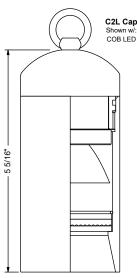
DL3A - 50W Max. DL3B - 35W Max.

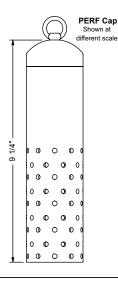
All ratings subject to change without notice. See website or contact V3 for most current info.














Ordering Information



Example: DL3B - POL - C2 - LE2-0700-8-27-55 - 0 - H1

AGE - Aged (DL3B only)

40 - 4000K

All lumen values cited are nominal lumen output (ideal lumen output of light engine only in lab conditions). Actual fixture output will vary with cap type, material, lens/optics options, and environmental conditions. For more accurate information, see fixture photometry files on website. Specifications, certifications, and ordering information are subject to change. Please check website for latest specification sheets.